### **Comunello Sliding Gate Gear**

#### **Cantilever Installation Guide**

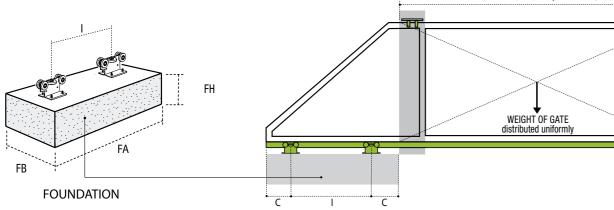


# **EASY CANTILEVER GATE SPECIFICATION**

Specifying cantilever sliding gates is made simple thanks to the unique Cantilever Gate service!

Visit www.cameuk.com/comunello and sign up for this online service which with a few details about your proposed project, will produce all of the required installation specifications & details.

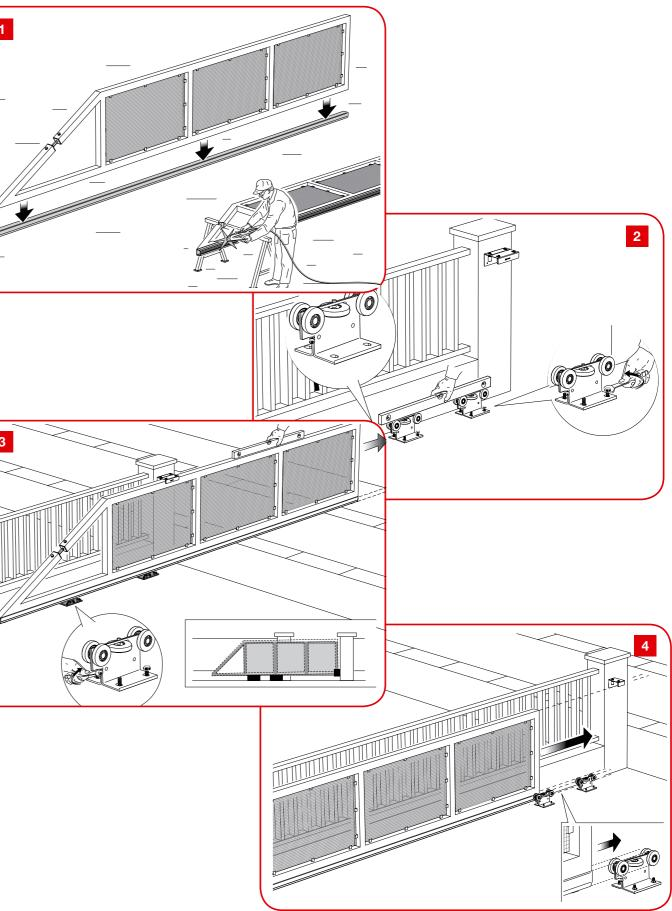


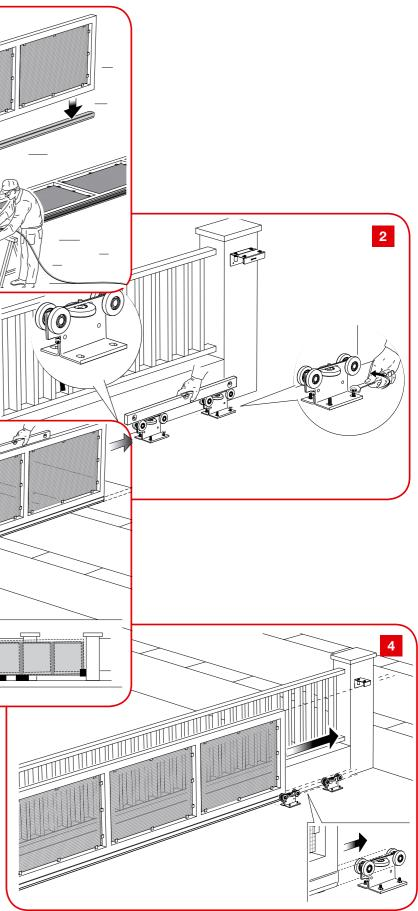


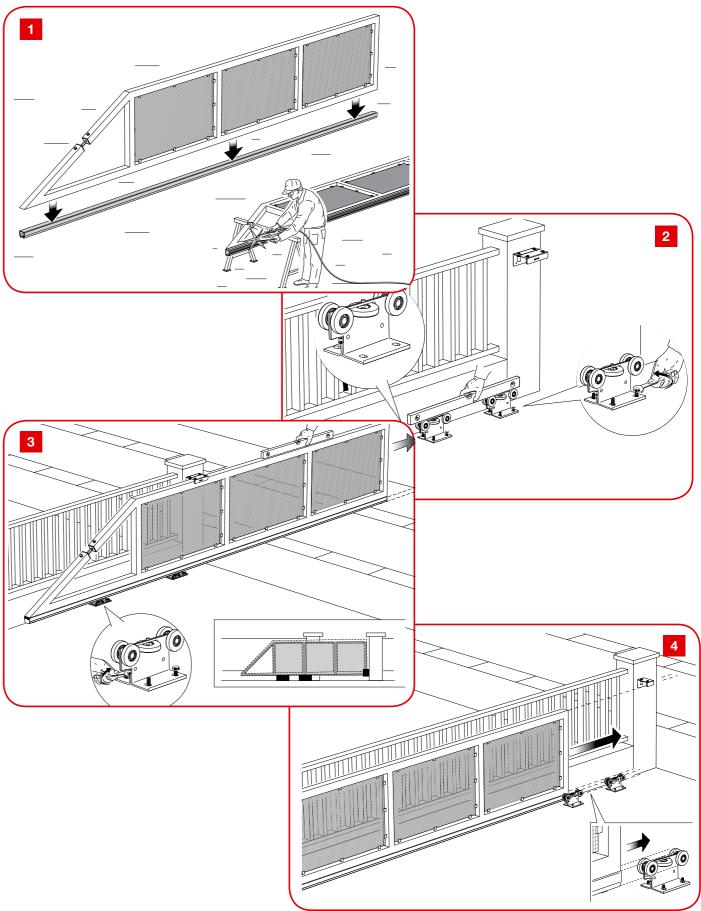
# cameuk.com/comunello

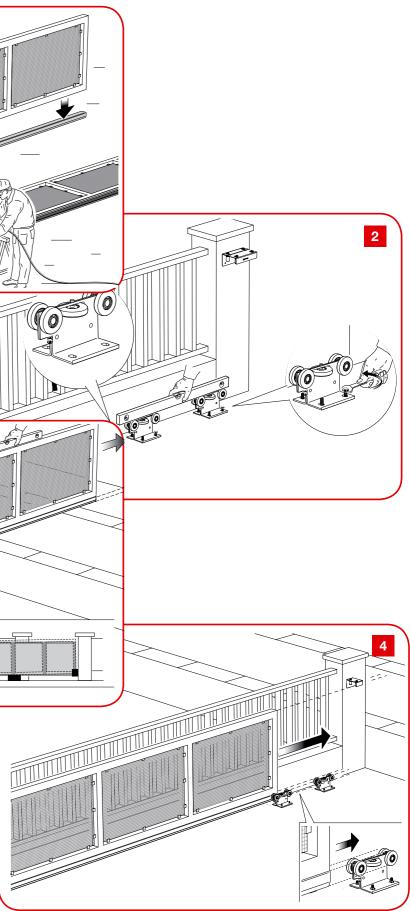
CAME

CAME

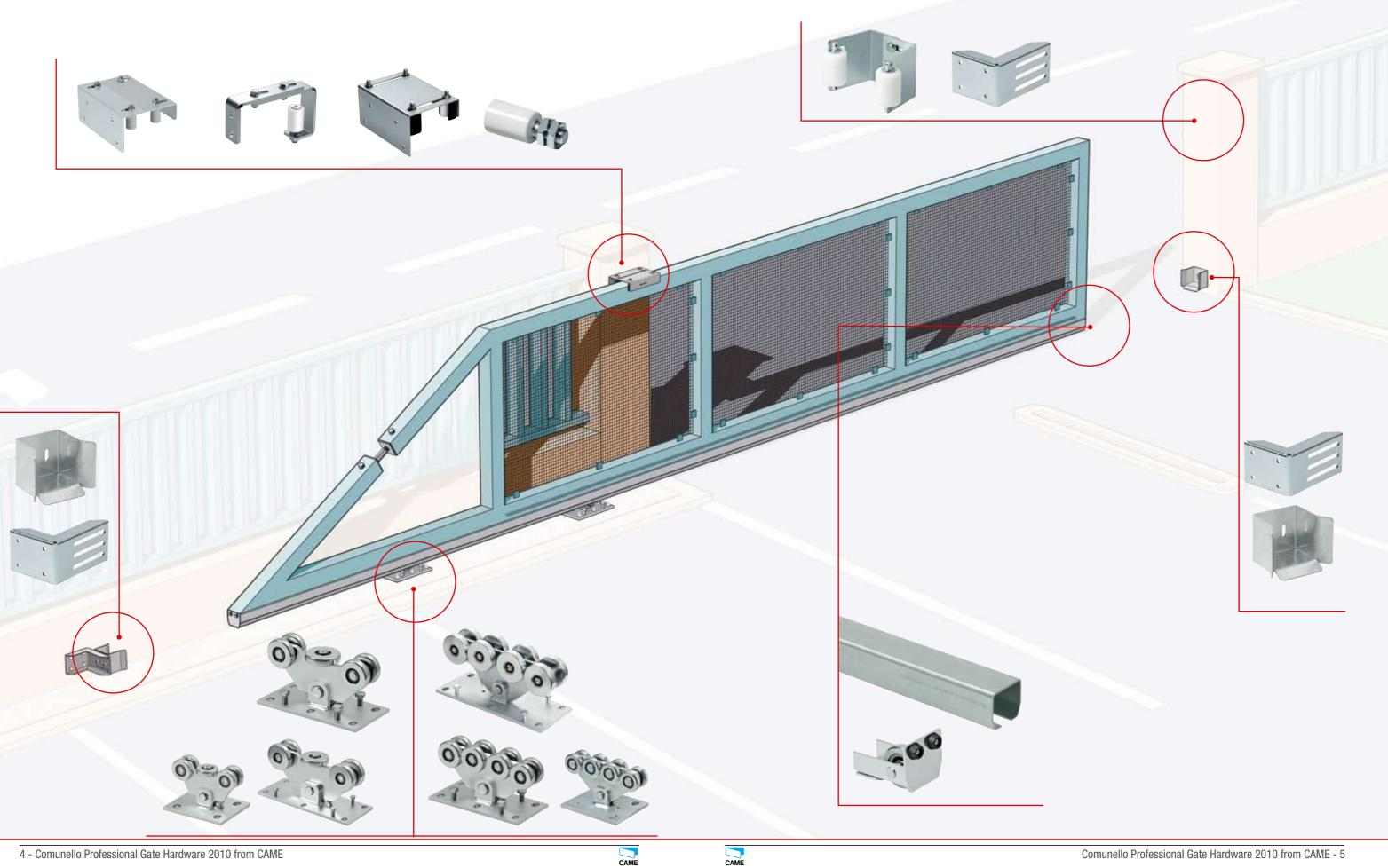








#### 



#### 

# **COMUNELLO CARRIAGES**

**⊠Comunello** 

# Standard

The Comunello CGS150 range of cantilever carriages has been designed for lightweight cantilever gates in residential applications. Patented Comunello technology allows the CGS150 range to meet the requirements of the budget market without compromising on performance.

# Professional

Designed for large residential, multi-user and commercial cantilever gates, the CGS250 range meets the demands of the professional automated sliding gate installer. Capable of opening gates of up to 8m weighing 800kg

# **Professional+Plus**

For exceedingly heavy or exceedingly large gates of up to 16m long. The CGS350 range is suitable for large commercial and industrial installations. Manufactured to the highest standards the CGS350 is more than capable of opening any gate under any circumstances.

#### Cantilever Range Application Guide

**CGS**150

**STANDARD** 

PROFESSIONAL

**\$350** 

PROFESSIONAL

PLUS-

	CGS150	CGS250	CGS350
Residential	150.M 150.P	250.M	
Commercial	150.P	250.M 250.P	350.M
Industrial		250.G	350.P 250.G

6 - Comunello Professional Gate Hardware 2010 from CAME



# CGS150 KITS





# 150-600Kit

Cantilever gate kit for opening widths of up to 6m and gates weighing up to 600kg (including guide rail).



# **CGS150 EXAMPLES**

KIT150- <b>300k</b> (3m opening)							
Weight (KG)		Measurement (M)					
	Ι	C	FA	FB	FH		
300	1.5	0.20	2.1	0.5	0.6		
200	0.9	0.20	1.5	0.5	0.6		
100	0.4	0.20	1.0	0.5	0.6		
KIT150- <b>600k</b> (6m opening)							

		1.1.1	100-000	r (on op	criniy)			
Weight (KG)		Measurement (M)						
	Ι	C	FA	FB	FH			
600	3.7	0.30	4.6	0.5	0.6			
500	2.7	0.30	3.4	0.5	0.6			
400	2.0	0.30	2.6	0.5	0.6			



#### 



Cantilever gate kit for opening widths of up to 3m and gates weighing up to 300kg (including guide rail).







	QLY
0 <b>-30</b> 0 Guide Roller	4
<b>S-245M -3m</b> vanised Rail 3m	2

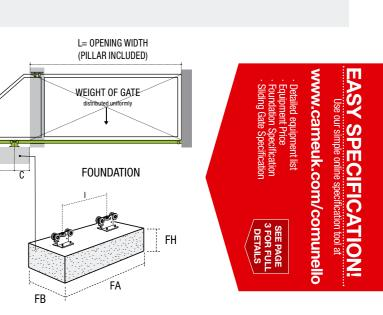








		QLY	
•	<b>230-30</b> Ø30 Guide Roller	4	
	CGS-245P -3m Galvanised Rail 3m	3	



# CGS250 KITS

**IDEAL FOR** 

**IDEAL FOR** 

**BX-10** 



and gates weighing up to 1200kg (including guide rail).



4

Galvanised Rail 3m



Qty

<b>230-30</b> Ø30 Guide Roller
CGS-245G-3M

# CGS350 KITS



**BKE1800** 

7 350-800Kit

Cantilever gate kit for opening widths of up to 10m and gates weighing up to 800kg (including guide rail).





Qty

Cantilever gate kit for opening widths of up to 18m and gates weighing up to 1800k (including guide rail).



# 1

# CGS350 EXAMPLES

000	000									
		Kľ	T350 - <b>8(</b>	<b>)0k</b> (10m	n opening)		Total gate ler	IGTH		
Weight (K	G)	Mea	asuremer	nt (M)			8m Opening	16m Opening		ş Ţ
		C	FA	FB	FH	250.8P	11.37m	-	etail ound liding	<u>ک</u> چ
600	3.06	0.33	3.76	0.7	0.6	350.8P	10.51m	-	ed e men g Ga	<b>℃</b> <sup>∞</sup> <sup>∞</sup>
700	3.79	0.33	4.49	0.7	0.6	250.8G	-	22.91m	t Prije te Sp	
800	4.86	0.33	5.38	0.7	0.6	350.8G	-	20.55m	men ce becifi	
						% Saved	7.6%	10.3%	<ul> <li>Detailed equipment list</li> <li>Equipment Price</li> <li>Foundation Specification</li> <li>Sliding Gate Specification</li> </ul>	
		K	T350 - <b>18</b>	<b>00k</b> (18r	n opening)					Use our simple online specification tool at ww.cameuk.com/comunello
Weight (K	G)	Mea	asuremer	nt (M)						icatio
	1	C	FA	FB	FH				SEE PAGE 3 FOR FULL DETAILS	n too
1200	7.14	0.46	8.04	0.9	0.6					<b>₽</b>
1400	8.97	0.46	9.87	0.9	0.6				\S ⊑ ₩	
1800	14 01	0.46	14 91	1.0	13					0

	KIT350 - <b>1800k</b> (18m opening)						
Weight (KG)	Measurement (M)						
	T	C	FA	FB	FH		
1200	7.14	0.46	8.04	0.9	0.6		
1400	8.97	0.46	9.87	0.9	0.6		
1800	14.01	0.46	14.91	1.0	1.3		

# **CGS250 EXAMPLES**

CGS-250.8G

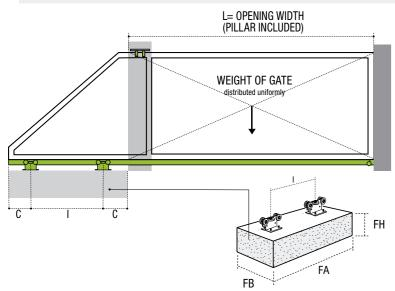
CGS-347G

Guide Wheel

CGS-346G

Meeting Plate

8 Wheeled Carriage



	KI	250- <b>600</b>	<b>k</b> (7m op	ening)			
Measurement (M)							
T	C	FA	FB	FH			
1.77	0.33	2.47	0.7	1.09			
2.36	0.33	3.06	0.7	0.6			
3.11	0.33	3.81	0.7	0.6			
	2.36	Mea I C 1.77 0.33 2.36 0.33	Measurement           I         C         FA           1.77         0.33         2.47           2.36         0.33         3.06	I         C         FA         FB           1.77         0.33         2.47         0.7           2.36         0.33         3.06         0.7			

		KI	[250- <b>120</b>	<b>0k</b> (10m)	opening)		
Weight (KG)	Measurement (M)						
	I	C	FA	FB	FH		
800	3.91	0.46	4.81	0.9	0.6		
1000	5.51	0.46	6.41	0.9	0.6		
1200	7.89	0.46	8.79	0.9	0.6		



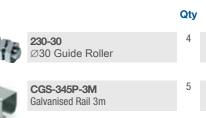
CAME



#### 











		Qty
HB	<b>230-30</b> Ø30 Guide Roller	4
	<b>CGS-345G-3M</b> Galvanised Rail 3m	10
-		